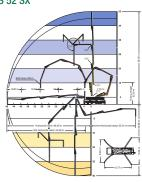
TECHNICAL DATA

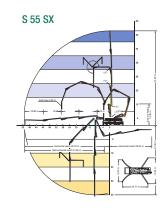
Pump battery		P 2525	
Max. theor. output	m³/h	164	
Max. number of strokes	min.	22	
Max. concrete pressure	bar	85	

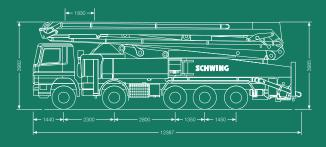
Placing boom		52 RZ	55 RZ	
Delivery line diameter		DN 125	DN 112	
Length of end hose	m	4,0	3,0	
Vertical reach	m	52	54,5	
Horizontal reach	m	48,2	50,7	
Number of articulations		5	5	
Height of articulations	m	3,85 / 11,6 / 22,4 /	3,85 / 11,6 / 22,4 / 33,1 / 43,7	
Slewing range		380°	380°	
Outrigger load, front	kN	340	340	
Outrigger load, rear	kN	300	300	

WORKING RANGE

S 52 SX







SCHWING-STETTER MOVES CONCRETE. WORLDWIDE.

Wherever concrete is produced and moved is where you will find Schwing-Stetter machinery.

With plants in Germany, Austria, USA, Brazil, Russia, China and India as well as with more than 100 sales and service facilities, the group of companies is always close to the customer.





TRUCK-MOUNTED CONCRETE PUMPS S 52 SX / S 55 SX

