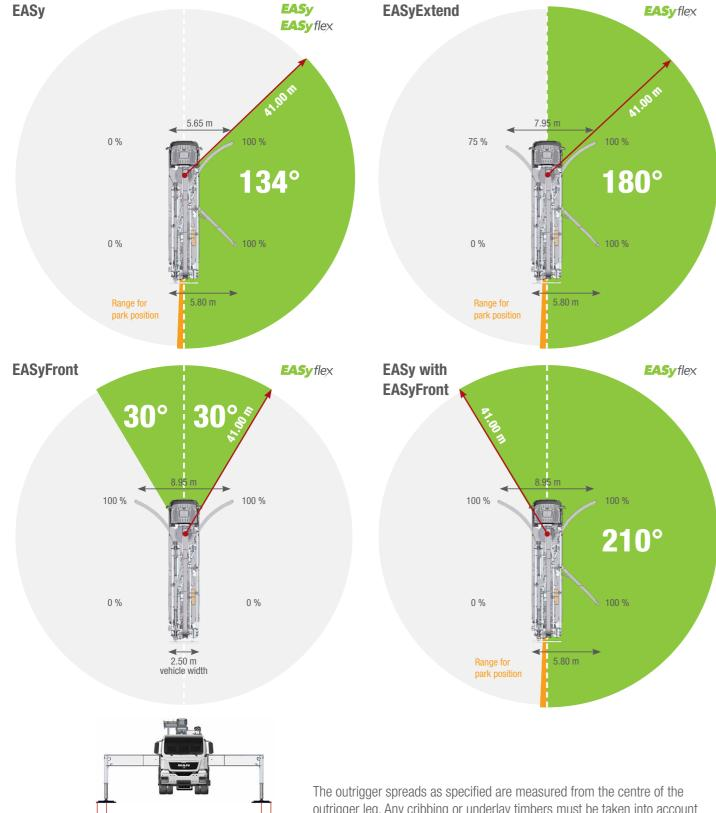


EASy and EASyflex

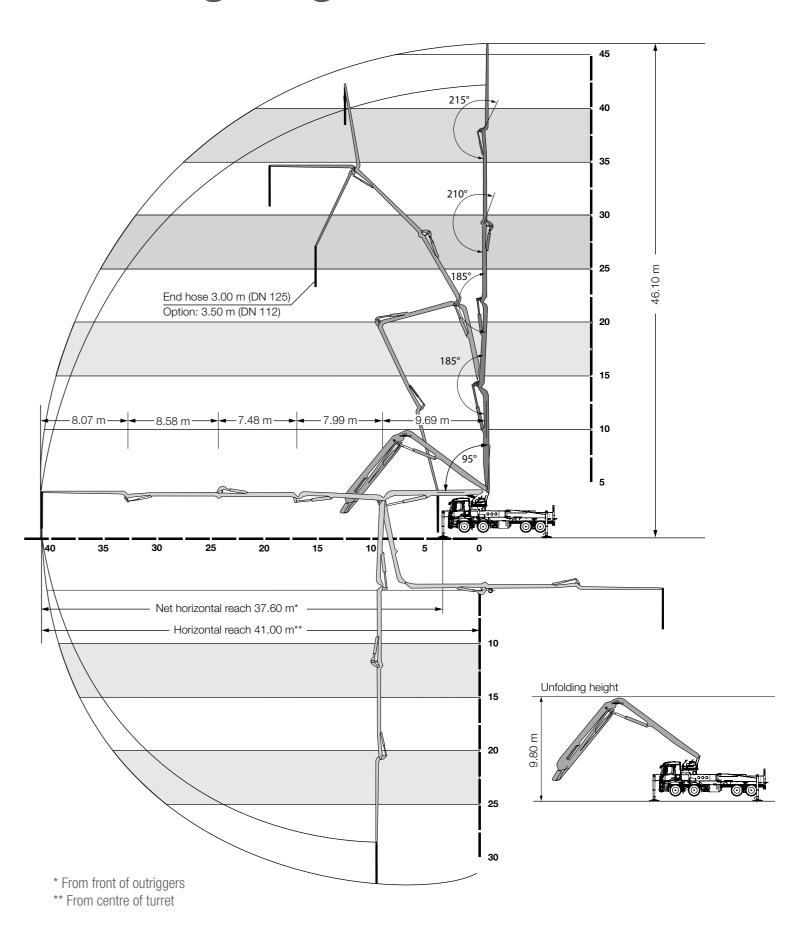
The outrigger systems EASy and EASyflex extend the range of applications of the S 47 SX III. With EASy, the concrete pump can be safely supported on one side, if required, whilst covering a working range of 134°. EASyflex provides further outrigger combinations and as such, more flexibility on the jobsite. In this way, pump applications can be achieved with maximum working safety even in difficult, restricted spaces. More flexibility for more safety.



outrigger leg. Any cribbing or underlay timbers must be taken into account when determining the required set-up area.

S 47 SX III Truck-mounted concrete pump


Working range



S 47 SX III Truck-mounted concrete pump

Technical data

Performance	.=			
Pump kit	••••••	P2023-110/75	P2525-120/85	
Drive	l/min	636	636	
Delivery cylinders	mm	230 x 2,000	250 x 2,500	
Concrete output max.	m³/h	161	162	
Pressure on concrete max.	bar	85	85	
Stroke rate max.	1/min.	32	22	
Concrete valve		B-ROCK	B-ROCK	
Hydraulic system				
Design		open system		
Hydraulic tank		480		
Boom		47 R		
Delivery line		DN 125		
Length of end hose	m	3.00 with end hose DN 125 /	3.50 (1.00 + 2.50) w	vith end hose DN 112
Vertical reach	m	46.10		
Reach depth	m	32.40		
Horizontal reach	m	41.00 (from centre of turret)		
Net horizontal reach	m	37.60 (from front of outriggers	S)	
Number of boom sections	.=	5		
Height of the inflexion points	m	4.30 / 14.00 / 22.00 / 29.50	/ 38.00	
Slewing range		2 x 365°	₹	
Folding height	m	9.80	\frac{1}{26}	9.68 m - 1 2 2 2 2 2 2 2 2 2 2 2 2 2 2 2 2 2 2
Support	•	•	<u>_</u>	
Outrigger width, front	m	8.95	\$\frac{\x}{2} \times 365^{\circ}\$\frac{\x}{2} \times 365^{\circ}\$\times 365^{\circ}\$\time	
Outrigger width, rear	m	9.30		
Outrigger load, front	kN	245		
Outrigger load, rear	kN	240	245	To the
Chassis (examples*)		Mercedes-Benz Arocs 3546	MAN TGS 35.420	
Axles configuration	•••••	8x4	8x4	
Wheelbase	mm	5,750	5,750	
Length	mm	11,880 / 11,850	11,840 / 11,810	(with / without underride guard)
Miscellaneous	•			
Water tank		610		



^{*}Can be mounted on different chassis frames